















Event Report

	Event		
Name of the Activity:	EXTERNAL IT W	VORKSHOP	
Theme of the Activity:	The state of the s		
Activity Date(s):	13th October 2023	No. of Participants: 55	
SERVICE AND RESIDENCE OF CONTROL OF COME AND ARROWS AND	Over the participants (like industry experts, students, faculty etc):		

Brief Description of the Guests/Participants(like industry experts, students, faculty etc):

A total of 55 students along with five faculties participated in this workshop

Brief Description of Activity:

Ideal Institute of Management and Technology, BCA conducted an External Workshop on the topic "Data Visualisation" on 13th October, 2023 in the Computer Lab for BCA/BBA CAM Final Year Students. Keynote Speaker of the day was Mr. Sahil Thakur, Manger Data & analytics. External IT Workshop was organized by Dr. Seema Gupta & Dr. Satpal Arora along with the departmental Faculty Members and a total of 55 students were present in the Session.

Mr. Sahil Thakur discussed about the fundamental problems, concepts, and approaches in the design and analysis of data visualization systems. To familiarize students with the stages of the visualization pipeline, including data modelling, mapping data attributes to graphical attributes, perceptual issues, existing visualization paradigms, techniques, and tools, and evaluating the effectiveness of visualizations for specific data, task, and user types.

Share Weblink of social media posts of the Activity, if any:

https://www.facebook.com/photo/?fbid=2105068256504912&set=pcb.21050689498 Twitter: Facebook: 381**7**6 Instagram:

Others:

NOTE: Kindly share the report along with minimum 3 images of activity OR a video clip

of maximum 15 seconds in the google drive's dedicated folder.


Director Signature





EXTERNAL WORKSHOP
ON
DATA VISUALISATION
(BCA & BBA CAM)

Date: 13-10-2023 Venue- Computer Lab Time: 12:45 PM Onwards







Name of the Aut to	Event]	Renort					
Name of the Activit	Y: MS-Excel: As De	report					
The second second	As rower	MS-Excel: As Powerful Tool for Data Visualisation					
Theme of the Activi	ty: Skill development a	Skill development program (IT skill)					
Activity Date(s):	- option p	program (IT skill)					
Activity Date(S):	19th March, 2024						
Brief Description of		No. of Participants:	24				
biter bescription 0	f the Guests/Participants	Slike industry our and					
The workshop was on	nducted by the faculties of	-time industry experts, st	tudents, faculty etc):				
this workshop.	inducted by the faculties of	the college. A total of 24 st	tudents participated in				
		3-11 total 01 24 3	iddents participated in				
Brief Description o							
- in a country of off	activity;	The second second second second					
BBA II Shift organi	mad well-in i	NE CARLOR SE SE LA CARLO					
the various Excel for also practically exe	ized "Skill development pualisation" for the 1st year puter lab of the college. The function and data visualization cuted the same using the workeness about the same.	workshop provides in-dep	on March 19, 2024 oth knowledge regarding				
Share Weblink of	social media posts of the	Activity, if any:	Constitution of the second				
Twitter:	The state of the s						
Facebook:	https://www.facebook.com/si	hare/p/dANANZHkc1dd2DI	Na/?mibextid=oFDknk				
Instagram:							
Others:							

NOTE: Kindly share the report along with minimum 3 images of activity OR a video clip of maximum 15 seconds in the google drive's dedicated folder.

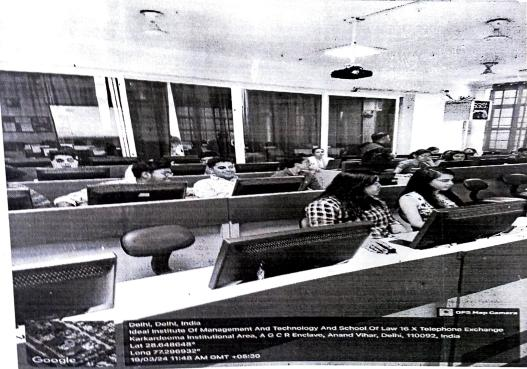
Director Signature


In-Charge Signature

Ideal Institute of Management & Technology (G.G.S. Indraprastha University) 16X, Karkardooma Institutional Area, Delhi-92











(ICT)

IDEAL INSTITUTE OF MANAGEMENT AND TECHNOLOGY

Event Report

Name of the Activity:	Vivekanand House Act	Vivekanand House Activity on "Statistical Inference- Hypothesis Testing"				
theme of the Activity:	Skill Development Pro	Skill Development Programme				
Activity Date(s):	10-04-2024	No. of Participants:	30			
ief Description of the	Guests/Participants (like stud	ents, faculty etc):				
ork and preparing co	PLS-SEM. Skilled in preparing a purse materials. Thrives in a di nd capabilities to assist student	iverse and research-orient	ed environment with an in			
rief Description of Ac	tivity:					
nference- Hypothesis activity focuses on the understanding meanings of s Hypothesis, S steps to perfo	Testing" under the Skill Develope valuable insights of the following the actual meaning of Hypothes some statistical technical terms by the Hypothesis of the Hypothesis orm the Hypothesis he students about the basic protopolication of "Z Test".	oment Programme for booking: esis ike- Research Problem, Null jection, Area of acceptance ocols related to formulation	Hypothesis, Alternative			
Share Weblink of s	ocial media posts of the Activity	, if any:				
Twitter:						
Facebook: http	https://www.facebook.com/100010052739342/posts/2216424702035933/?mibextid=rS4					

NOTE: Kindly share the report along with minimum 3 images of activity OR a video clip of maximum 15 seconds in the Google Drive's dedicated folder.

Director Signature

Instagram:

Others:

In-Charge Signature



